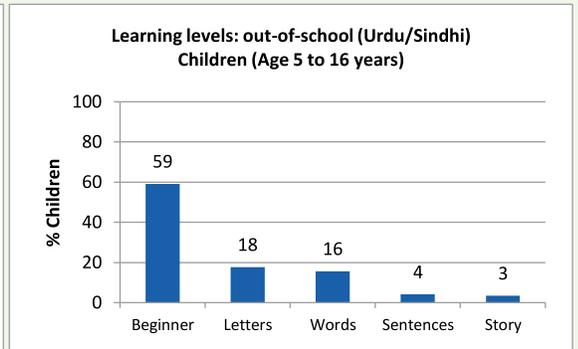
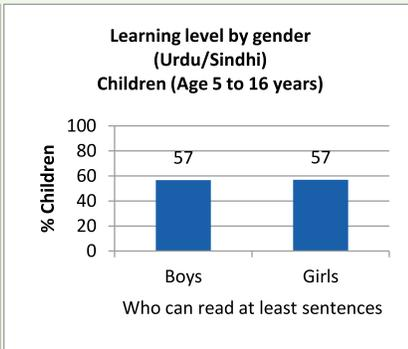
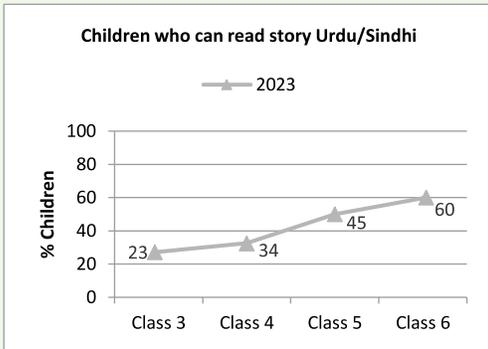
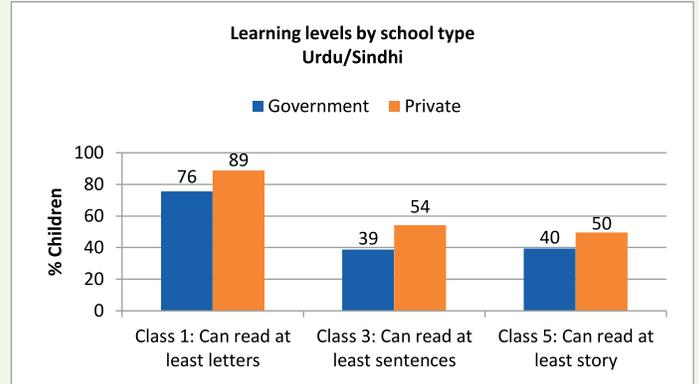




## LEARNING LEVELS (URDU/SINDHI)

| Class-wise % children who can read |         |         |       |           |       |       |
|------------------------------------|---------|---------|-------|-----------|-------|-------|
| Class                              | Nothing | Letters | Words | Sentences | Story | Total |
| 1                                  | 22.7    | 36.8    | 26.2  | 8.0       | 6.3   | 100   |
| 2                                  | 7.8     | 25.0    | 39.8  | 16.9      | 10.6  | 100   |
| 3                                  | 5.3     | 9.9     | 37.6  | 24.2      | 23.1  | 100   |
| 4                                  | 4.6     | 6.5     | 26.8  | 28.2      | 33.9  | 100   |
| 5                                  | 4.9     | 4.9     | 17.4  | 28.3      | 44.6  | 100   |
| 6                                  | 5.2     | 3.1     | 10.2  | 21.9      | 59.6  | 100   |
| 7                                  | 3.8     | 0.9     | 3.9   | 14.4      | 77.0  | 100   |
| 8                                  | 5.0     | 1.2     | 4.0   | 10.6      | 79.3  | 100   |
| 9                                  | 4.6     | 1.2     | 2.7   | 3.3       | 88.1  | 100   |
| 10                                 | 1.8     | 0.3     | 1.9   | 3.6       | 92.4  | 100   |

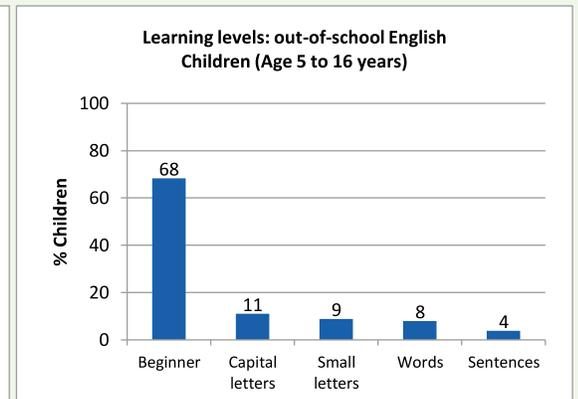
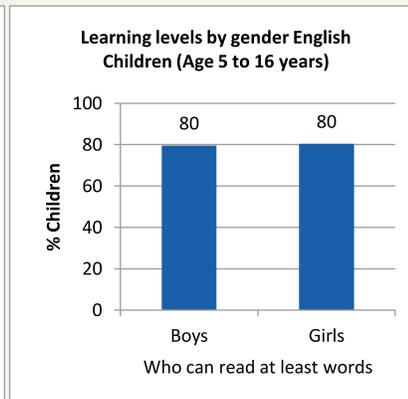
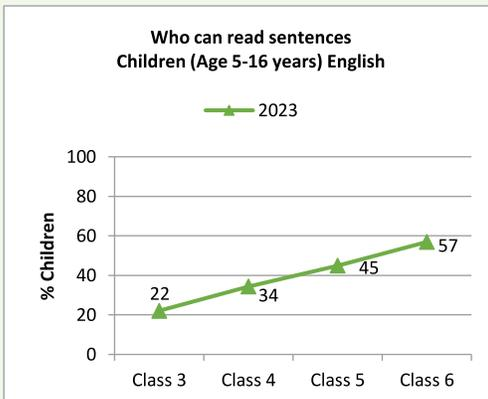
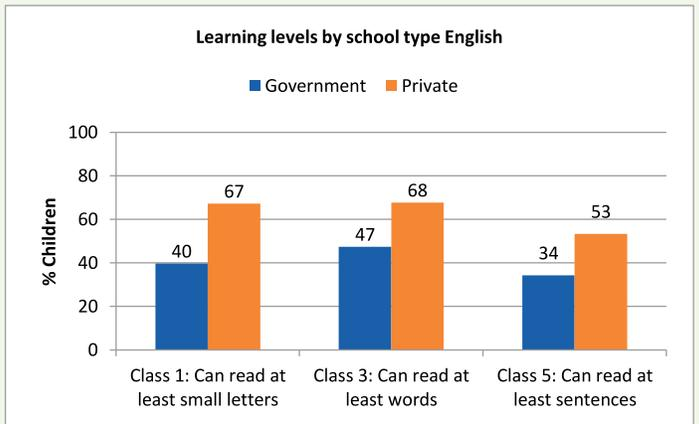
How to read: 12.8% (7.1+5.7) children of class 1 can read atleast sentence



## LEARNING LEVELS (ENGLISH)

| Class-wise % children who can read |         |         |       |       |           |       |
|------------------------------------|---------|---------|-------|-------|-----------|-------|
| Class                              | Nothing | Letters |       | Words | Sentences | Total |
|                                    |         | Capital | Small |       |           |       |
| 1                                  | 26.6    | 23.4    | 28.1  | 17.4  | 4.5       | 100   |
| 2                                  | 10.1    | 16.0    | 35.9  | 27.8  | 10.2      | 100   |
| 3                                  | 6.8     | 8.4     | 26.2  | 36.5  | 22.1      | 100   |
| 4                                  | 5.4     | 4.9     | 10.9  | 44.5  | 34.3      | 100   |
| 5                                  | 5.4     | 4.4     | 10.8  | 34.4  | 44.9      | 100   |
| 6                                  | 5.7     | 2.8     | 7.0   | 27.6  | 56.9      | 100   |
| 7                                  | 4.7     | 0.2     | 2.8   | 20.8  | 71.5      | 100   |
| 8                                  | 5.0     | 1.5     | 1.6   | 12.0  | 79.9      | 100   |
| 9                                  | 5.4     | 0.7     | 0.8   | 6.4   | 86.8      | 100   |
| 10                                 | 3.1     | 0.3     | 1.1   | 6.1   | 89.4      | 100   |

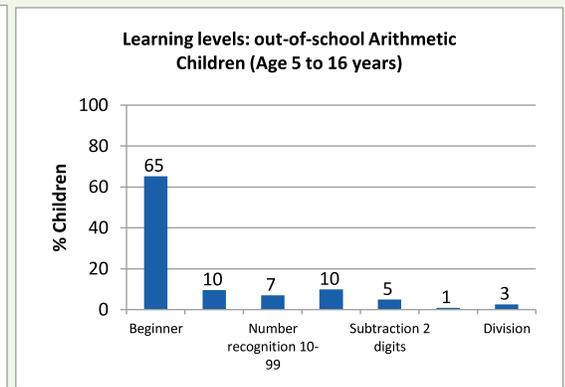
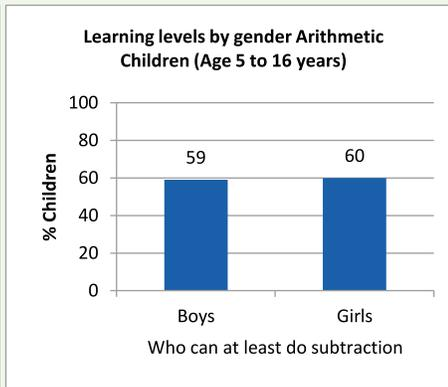
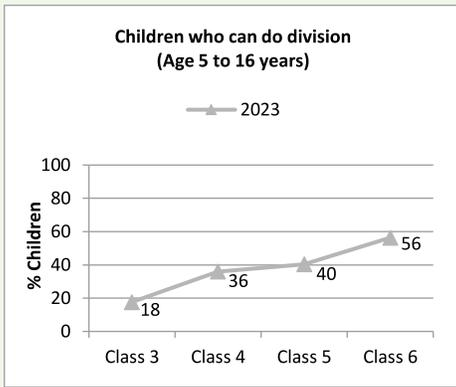
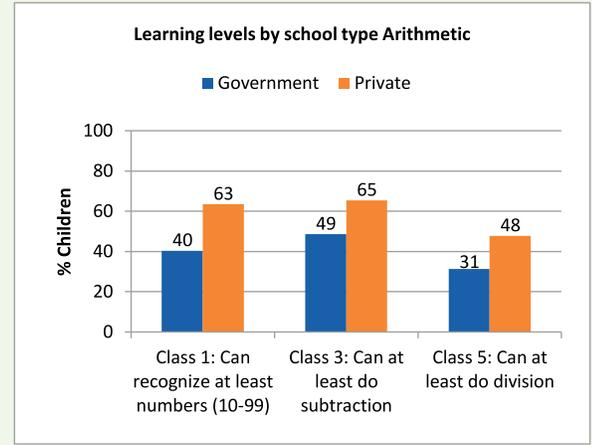
How to read: 20.6% (15.5+5.1) children of class 1 can read atleast word



## Learning levels (Arithmetic)

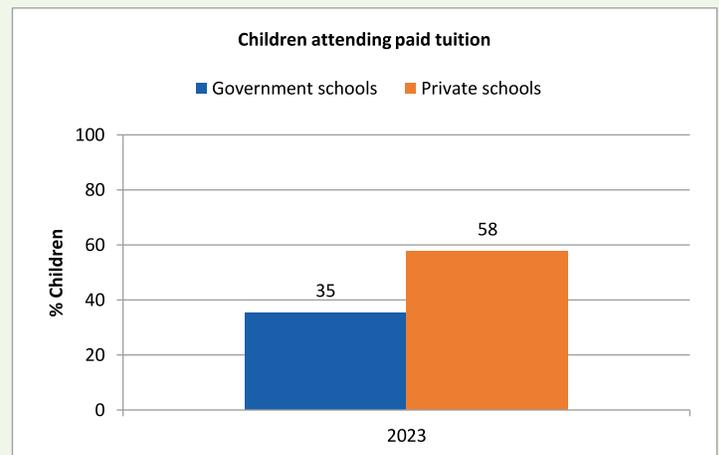
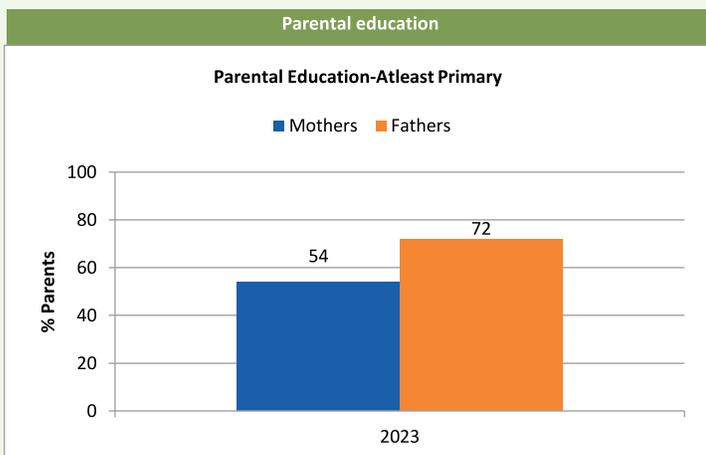
| Class-wise % children who can do |         |                    |       |         |             |          |                     |       |
|----------------------------------|---------|--------------------|-------|---------|-------------|----------|---------------------|-------|
| Class                            | Nothing | Number recognition |       |         | Subtraction |          | Division (2 Digits) | Total |
|                                  |         | 1-9                | 10-99 | 100-200 | 2 Digits    | 3 Digits |                     |       |
| 1                                | 24.8    | 26.5               | 20.0  | 11.1    | 10.6        | 3.5      | 3.5                 | 100   |
| 2                                | 9.4     | 16.0               | 20.6  | 21.4    | 16.5        | 9.8      | 6.2                 | 100   |
| 3                                | 5.3     | 6.5                | 13.5  | 17.0    | 20.0        | 19.9     | 17.7                | 100   |
| 4                                | 5.0     | 2.7                | 8.0   | 16.8    | 11.8        | 19.8     | 36.0                | 100   |
| 5                                | 6.1     | 3.2                | 7.9   | 12.1    | 14.9        | 15.5     | 40.4                | 100   |
| 6                                | 5.6     | 1.8                | 2.0   | 8.8     | 8.9         | 16.5     | 56.4                | 100   |
| 7                                | 4.1     | 0.4                | 1.0   | 4.7     | 7.1         | 14.3     | 68.4                | 100   |
| 8                                | 5.3     | 0.4                | 1.6   | 3.4     | 4.7         | 11.1     | 73.6                | 100   |
| 9                                | 5.3     | 0.7                | 0.3   | 2.3     | 4.6         | 7.6      | 79.3                | 100   |
| 10                               | 2.5     | 0.2                | 0.0   | 1.2     | 5.6         | 9.1      | 81.5                | 100   |

How to read: 15% (8.8+2.4+3.8) children of class 1 can do at least subtraction




## PARENTAL EDUCATION AND PAID TUITION

| Class-wise % children attending paid tuition |      |      |      |      |      |      |      |       |       |       |                |       |
|--|------|------|------|------|------|------|------|-------|-------|-------|----------------|-------|
| Class  | I    | II   | III  | IV   | V    | VI   | VII  | VIII  | IX    | X     | By institution | Total |
| Govt.  | 32.4 | 34.4 | 36.0 | 37.7 | 36.3 | 31.3 | 42.6 | 35.83 | 46.73 | 43.1  | 35.31          | 49    |
| Pvt.   | 49.3 | 60.3 | 59.7 | 61.3 | 57.1 | 51.9 | 67.4 | 61.64 | 68.19 | 63.31 | 57.63          |       |




# ALTERNATE ENERGY, INFORMATION & COMMUNICATION TECHNOLOGY


IN HOUSEHOLD



ELECTRICITY CONNECTION



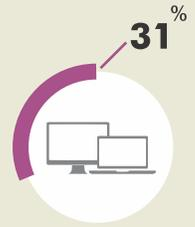
SOLAR PANELS



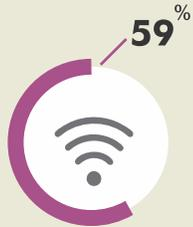
TELEVISION



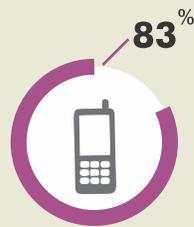
RADIO



COMPUTER/LAPTOP




INTERNET



MOBILE



SMART PHONE



SMS

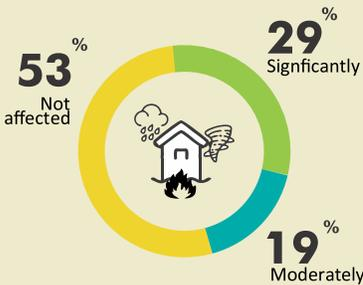
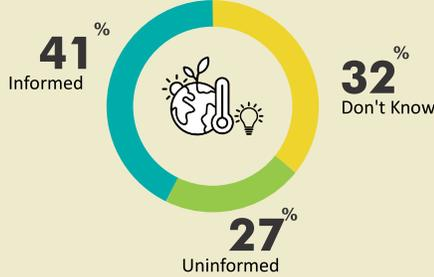


WHATSAPP

## CLIMATE CHANGE

IN HOUSEHOLD

How Well Informed Are You About Climate Change?



Has Your Family been Impacted by Natural Disaster?

\*Self reported questions

## SOCIAL SAFETY NET

IN HOUSEHOLD

